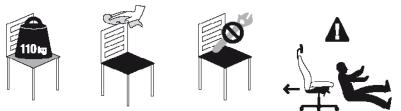


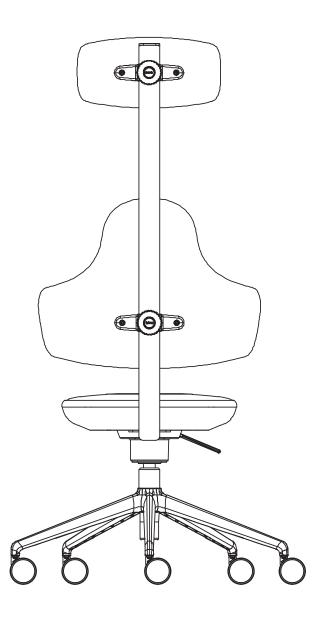


## Savo Spine

Assembly Instruction 039221

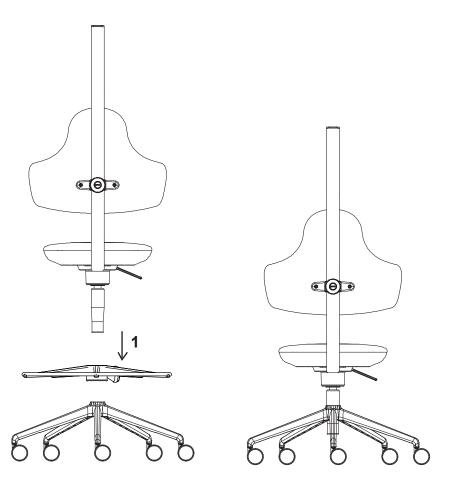


The product contains one or more of following materials: Wood, metal, plastic.



## Savo Spine - Overview (Way of assembling)

1. Place the lift into the swivel base. On high chairs place foot ring between swivel base and lift.



2. Slide on headrest. Lock in position with the ring.

